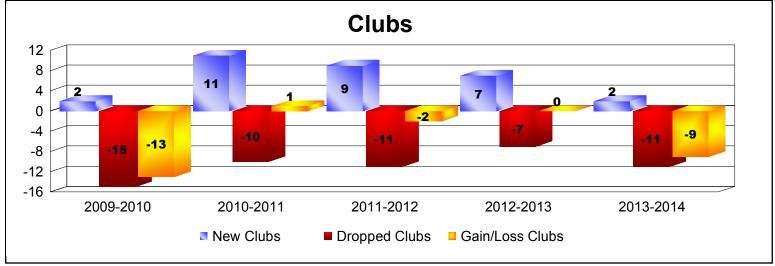
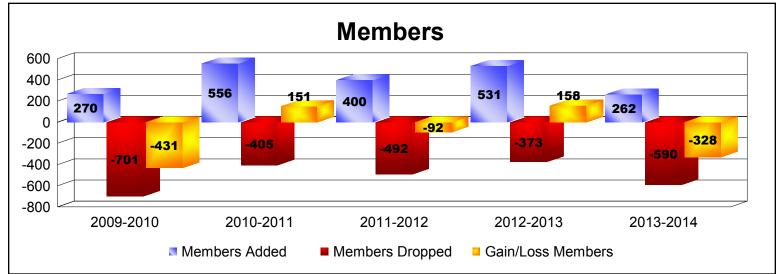
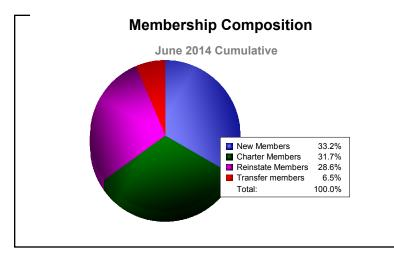
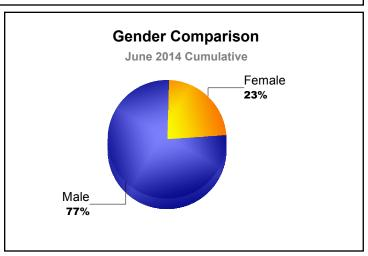
District 306 A1 As of June 2014 Cumulative

Year	New Clubs	Dropped Clubs	Gain/ Loss Clubs	New Members	Charter Members	Reinstate Members	Transfer Members	Total Member Added	Total Members Dropped	Gain/ Loss Members
2009-2010	2	-15	-13	141	40	84	5	270	-701	-431
2010-2011	11	-10	1	170	236	146	4	556	-405	151
2011-2012	9	-11	-2	139	208	48	5	400	-492	-92
2012-2013	7	-7	0	258	191	76	6	531	-373	158
2013-2014	2	-11	-9	87	83	75	17	262	-590	-328
Average	6	-11	-5	159	152	86	7	404	-512	-108









MBR0065 Page 1 of 1 9/2/2014 12:31:00PM